

# WEB Application English Manual

Thank you for your application, This manual is to help you through the process of your application.

## First Step:

## Click on "Receive by email"

### **WEB Application**

Click here if you are submitting a web application for the first time this year

Receive by email

If you have already submitted a web application, click here.

Login

**%Caution** 

Please note that the application cannot be completed only on the web.

After applying online, please send the required documents by post.

The required documents vary depending on the type of examination, so please check the application guideline.



## **Second Step:**

## Please fill in your information

New Application Registration Check Terms of Use	
Last Name	First Name
Please enter again	Please enter again
09012345678 (without a hyphen)	
URL to complete your registration will be sent to the e-mail address you entered.	
sample@esmodtokyo.com	
■ Spam Folder  There are cases where the confirmation email from our school is sorted into the spam mail folder.  Please check the spam mail folder in case.  ■ Unwanted Email Folder  If you have set up to refuse email reception, there may be cases where you will not receive the confirmation email.  Please either change the refusal setting or set up domain-specified reception. The domain for the confirmation email is "@esmodtokyo.com".  □ I agree to the protection of my personal information.  Click here for our privacy policy	
Send	



## **Third Step:**

## Please click on the link you will receive in the email

This is ESMOD TOKYO.

Thank you for registering for the WEB application.

Your application has been provisionally registered.



At the moment, the registration of your application is not completed.

Please proceed with the necessary procedures by clicking the URL below.

https://www.school-go.info/91ogfb/esmodjapon/pre\_registration.php?token=psgrkalpzS5tzBlvGHcca9cjD68GMxgrUVvp\_NxcTA\_MeMPK5Jxlu57RyHr1ZhswjzA&formno=605

If you have already registered, please  $\log$  in from the following URL

https://www.school-go.info/91oqfb/esmodjapon/login.php

#### **ESMOD** Tokyo

+81 3 5421 2232 150-0013

3 Chome-29-6 Ebisu, Shibuya, Tokyo, Japon

www.esmodtokyo.com



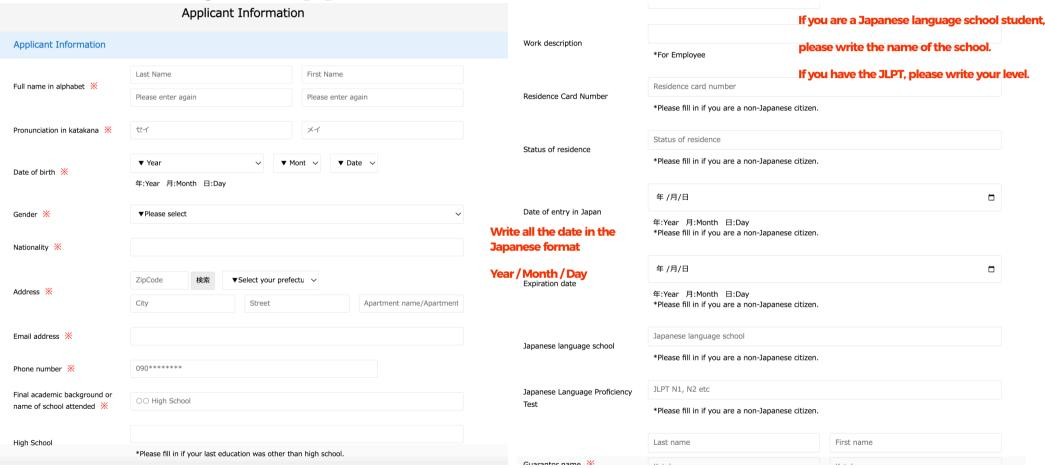
\*This e-mail address is only able to send emails. Even if you reply to this email, we cannot respond. Thanks in advance for your understanding.

\*Please notify us via the contact form if you are not the intended recipient



## Fourth Step:

## Please fill in your application information





If you are a non Japanese-citizen, it is necessary

for you to fill in your residence card number,

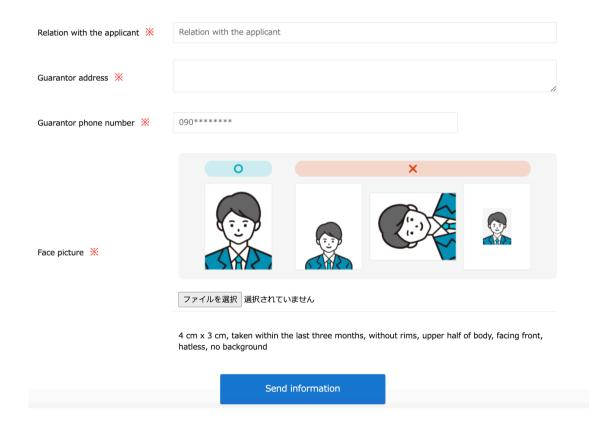
status of residence, date of entry in Japan,

residence card expiration date.

## **Fourth Step:**

## Please fill in your application information

Do not forget
to choose a picture,
and respect the description of the picture



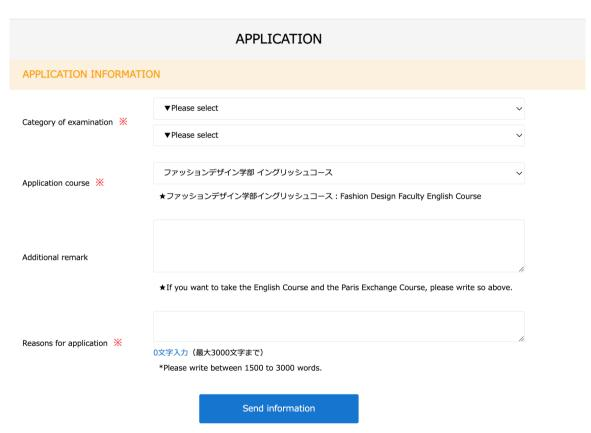


### Fifth Step:

## Select your category of examination

Please write the reasons for your application (1500 to 3000 words required).

This corresponds to your motivation letter and it will be taken in consideration during your interview with the teacher.





## **Sixth Step:** "My Page"

This interface corresponds to "My Page".

You will be able to check the newest message that we post regarding your application. We will also give you the results of your examination in this page. Please set your password by clicking on

①パスワードの設定



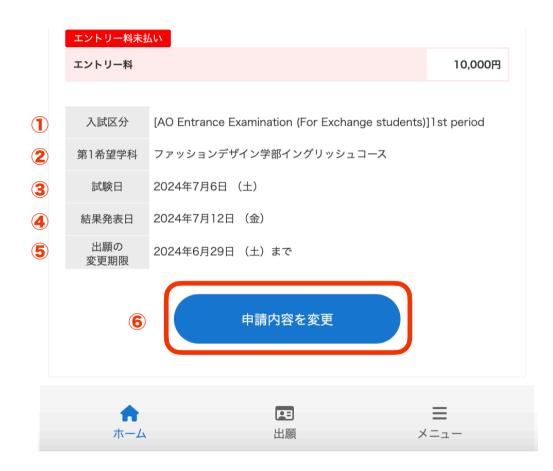


## **Sixth Step:** "My Page"

- 1 Examination type.
- 2 Selected course.

\*This section reflects only one course name so please do not worry even if all your courses do not appear here (ex: you selected both the English and Paris exchange course but see only one course name)

- 3 Examination date.
- 4 Examination results date.
- **5** Deadline for changing applications.
- 6 You can change your application details by clicking here.





## **Sixth Step:** "My Page"

By clicking on ① メニュー, you may check
② the documents that we will upload for you.
We will upload the following documents:

- Certificate of admission
- Certificate of enrollment
- Materials list that you will need to buy

etc...

#### 試験情報





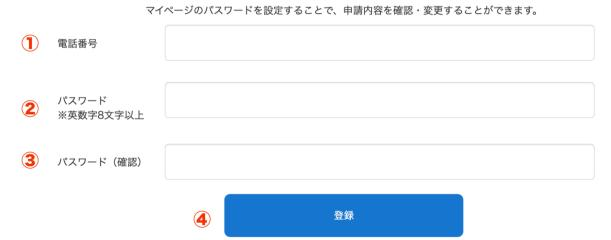
## **Seventh Step:**

## Set your password

### マイページのパスワード設定 【エスモード・東京校】



- 1) Insert your phone number. This will be your login ID.
- ② Set your password.
  It has to be more than 8 letters with numbers included.
- 3 Please insert your password again.
- 4 Register.





### **Additional information**

- How to log in to "My Page"
- How to reset your password

## Log in to your page





## Reset your password

#### パスワードのリセット依頼



マイページに登録した電話番号を入力し、[送信] ボタンを押下してください。 登録されているメール、もしくはLINEにリセット用のURLをお送りします。

※しばらく経ってもメールやメッセージが届かない場合は、電話番号が正しいことを確認した うえで再度送信してください。

- ① Insert your phone number.
- 2 Click on send.





送信

ログイン画面へ



### Reset your password

3 Reset your password by clicking on

the link in your email.

パスワードのリセットを受け付けました 受信トレイ×



info@esmodtokyo.com

To 自分 ▼

マイページのパスワードリセットを受け付けました。

以下URLより、パスワードリセットの手続きを進めていただきますようお願いいたします。

※URLはこのメールが届いた時間から24時間経過すると無効になります。無効となった場合は再度パスワード! ます。



③ ■パスワードリセット

https://www.school-go.info/91oqfb/esmodjapon/passwordreset.php?token=nCdMKm-RofcOmM3 4 RWGb3Eld0ZvBnblWJdGRjZ2aOlKhCrGNLNRic0

既に登録済みの人は以下のURLからログインしてください。

■マイページログイン

https://www.school-go.info/91oqfb/esmodjapon/login.php

※本メールは送信専用です。返信にはご回答できません。

※心当たりのない場合は、お問い合わせフォームよりご連絡ください。

FSM@D

## **Reset your password**





## Thank you

Do not hesitate to contact us if you encounter any problem at the email address below:

admin@esmodtokyo.com



3-29-6, Ebisu, Shibuya-ku, TOKYO 150-0013 JAPAN +81(0)3-5421-2188